

# European Universities Sports at a Glance: National Factsheets UPDATE 2023





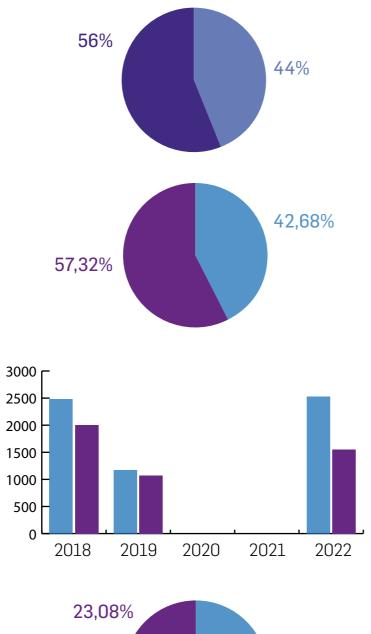
22 public and 28 private universities in the country

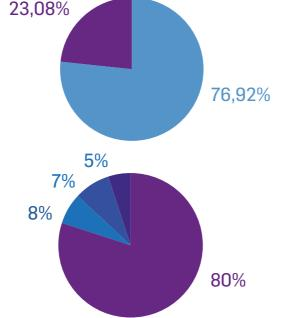
67000 male and 90000 female students enrolled in higher education

Male and female students participating in sports activities in higher education at national, interregional and regional level

10 men and 3 women as directors of academic sport services/University sport facilities in the country

National university sport body funding: State funding: 80% Own funding: 7% EU funding: 8% Donations and sponsorships: 5% Other: 0%





	Nat	tional	European	
	Male	Female	Male	Female
3x3 Basketball	95	53	12	8
Archery			/	/
Athletics			/	/
Badminton	50	42	0	0
Baseball			/	/
Basketball	125	80	12	0
Beach Football			/	/
Beach Handball			10	10
Beach Volleyball	40	48	2	2
Biathlon			/	/
Boxing			/	/
Bridge			/	/
Canoe Sports			/	/
Cheerleading			/	/
Chess	35	20	/	/
Cross Country			/	/
Cycling			/	/
Dance Sport			/	/
Equestrian			/	/
E-sports	190	0	/	/
Fencing			/	/
Field Hockey			/	/
Floorball			/	/
Football 7-a-side			/	/
Football 11-a-side	169	80	18	12
Futsal	299	87	41	26
Golf			/	/
Gymnastics - Aesthetic			/	/
Gymnastics - Artistic			/	/
Gymnastics - Rhythmic			/	/
Handball	111	135	13	14
Ice Hockey			/	/
Judo	45	30	16	1
Karate	48	29	11	12

	Nat	ional	Eur	opean
	Male	Female	Male	Female
Kickboxing			8	4
Marathon			/	/
Muay Thai			/	/
Orienteering			0	0
Padel			/	/
Powerlifting			/	/
Rowing			7	7
Rugby 7's			0	0
Sailing			/	/
Shooting Sports			/	/
Ski Jumping			/	/
Ski Orienteering			/	/
Skiing - Alpine			4	2
Skiing - Cross Country			/	/
Skiing - Freestyle			/	/
Snowboarding			0	0
Snow Volleyball			0	4
Sport Climbing			/	/
Squash			/	/
Swimming	45	44	/	/
Table Tennis	25	18	4	4
Taekwondo	34	25	10	5
Tennis	26	18	0	3
Teqball			/	/
Triathlon			/	/
Ultimate Frisbee			/	/
Volleyball	90	145	11	14
Water Polo	83	0	0	0
Weightlifting			/	/
Wrestling			/	/
Other:				



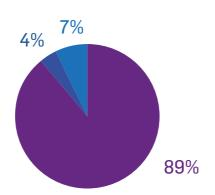
61 public and 6 private universities in the country

125332 male and 133537 female students enrolled in higher education

Male and female students participating in sports activities in higher education at national, interregional and regional level

Men and women as directors of academic sport services/University sport facilities in the country

National university sport body funding: State funding: 89% Own funding: 4% EU funding: 7% Donations and sponsorships: 0% Other: 0%



8,96%

48,42%

91,04%

51,58%

	Nat	ional	European	
	Male	Female	Male	Female
3x3 Basketball	30	30	16	16
Archery	16	6	/	/
Athletics	108	90	/	/
Badminton	59	28	11	9
Baseball			/	/
Basketball	204	156	23	12
Beach Football			/	/
Beach Handball	60	60	0	10
Beach Volleyball	32	32	4	4
Biathlon			/	/
Boxing			/	/
Bridge			/	/
Canoe Sports			/	/
Cheerleading	30	103	/	/
Chess	60	10	/	/
Cross Country	22	18	/	/
Cycling	10	4	/	/
Dance Sport			/	/
Equestrian			/	/
E-sports			/	/
Fencing	146	83	/	/
Field Hockey			/	/
Floorball	56	11	/	/
Football 7-a-side			/	/
Football 11-a-side			0	0
Futsal	216	108	13	10
Golf			/	/
Gymnastics - Aesthetic			/	/
Gymnastics - Artistic			/	/
Gymnastics - Rhythmic			/	/
Handball	154	168	0	14
Ice Hockey	86	0	/	/
Judo	57	40	26	17
Karate			10	13

	Nat	ional	European	
	Male	Female	Male	Female
Kickboxing			14	7
Marathon	35	32	/	/
Muay Thai			/	/
Orienteering	30	30	7	7
Padel			/	/
Powerlifting	19	8	/	/
Rowing	22	8	16	7
Rugby 7's	40	0	0	0
Sailing			/	/
Shooting Sports	49	41	/	/
Ski Jumping			/	/
Ski Orienteering			/	/
Skiing - Alpine	51	17	3	2
Skiing - Cross Country	5	3	/	/
Skiing - Freestyle			/	/
Snowboarding	21	3	1	0
Snow Volleyball			0	0
Sport Climbing	104	30	/	/
Squash	13	7	/	/
Swimming	118	82	/	/
Table Tennis	69	13	4	3
Taekwondo			0	6
Tennis	54	19	7	4
Teqball			/	/
Triathlon	13	5	/	/
Ultimate Frisbee	74	57	/	/
Volleyball	182	210	0	12
Water Polo	208	52	51	0
Weightlifting	21	7	/	/
Wrestling	105	38	/	/
Other:				
Dragon Boat	100	72	/	/
Body Building, Fiteness	4	6	/	/



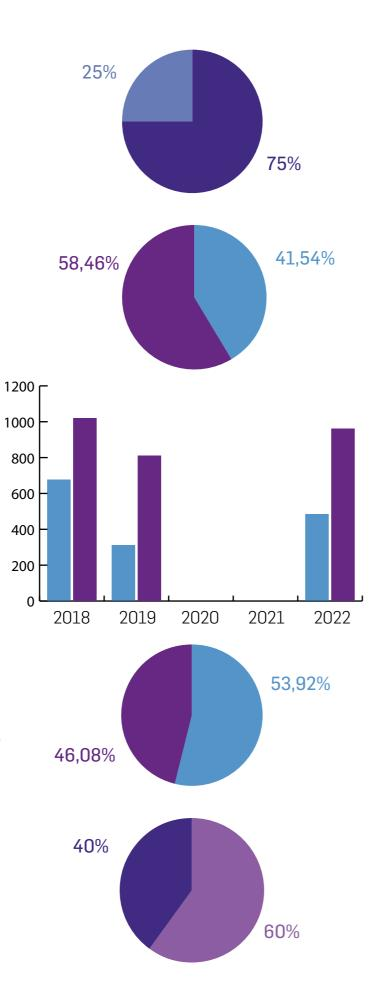
1 public and 3 private universities in the country

8796 male and 12381 female students enrolled in higher education

Male and female students participating in sports activities in higher education at national, interregional and regional level

55 men and 47 women as physical education teachers/coachesat academic sport services / University sport facilities

National university sport body funding: State funding: 60% Own funding: 0% EU funding: 0% Donations and sponsorships: 40% Other: 0%



	National		European	
	Male	Female	Male	Female
3x3 Basketball			0	0
Archery			/	/
Athletics			/	/
Badminton			0	0
Baseball			/	/
Basketball	120	20	0	0
Beach Football			/	/
Beach Handball			0	0
Beach Volleyball			0	0
Biathlon			/	/
Boxing			/	/
Bridge			/	/
Canoe Sports			/	/
Cheerleading			/	/
Chess	20	10	/	/
Cross Country			/	/
Cycling			/	/
Dance Sport			/	/
Equestrian			/	/
E-sports			/	/
Fencing			/	/
Field Hockey			/	/
Floorball			/	/
Football 7-a-side			/	/
Football 11-a-side			0	0
Futsal	300		0	0
Golf			/	/
Gymnastics - Aesthetic			/	/
Gymnastics - Artistic			/	/
Gymnastics - Rhythmic			/	/
Handball	60	12	13	14
Ice Hockey			/	/
Judo			1	1
Karate			3	1

	Nat	ional	Eur	opean
	Male	Female	Male	Female
Kickboxing			2	0
Marathon			/	/
Muay Thai			/	/
Orienteering			0	0
Padel			/	/
Powerlifting			/	/
Rowing			0	0
Rugby 7's			0	0
Sailing			/	/
Shooting Sports			/	/
Ski Jumping			/	/
Ski Orienteering			/	/
Skiing - Alpine			3	0
Skiing - Cross Country			/	/
Skiing - Freestyle			/	/
Snowboarding			0	0
Snow Volleyball			0	0
Sport Climbing			/	/
Squash			/	/
Swimming			/	/
Table Tennis	30	10	0	0
Taekwondo			1	1
Tennis	40	10	0	0
Teqball			/	/
Triathlon			/	/
Ultimate Frisbee			/	/
Volleyball			0	0
Water Polo			0	0
Weightlifting			/	/
Wrestling			/	/
Other:				
Hiking	400	700	/	/

NETHERLANDS

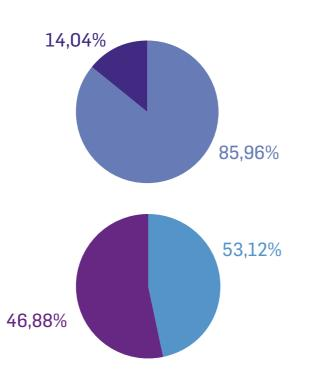
49 public and 8 private universities in the country

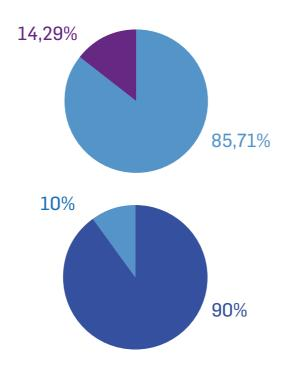
383000 male and 434000 female students enrolled in higher education

Male and female students participating in sports activities in higher education at national, interregional and regional level

12 men and 2 women as directors of academic sport services/University sport facilities in the country

National university sport body funding: State funding: 0% Own funding: 90% EU funding: 10% Donations and sponsorships: 0% Other: 0%





	Nat	tional	European	
	Male	Female	Male	Female
3x3 Basketball			0	0
Archery	35	17	/	/
Athletics	771	558	/	/
Badminton	24	21	3	3
Baseball			/	/
Basketball	106	82	0	0
Beach Football			/	/
Beach Handball			0	0
Beach Volleyball	26	10	2	2
Biathlon			/	/
Boxing			/	/
Bridge			/	/
Canoe Sports			/	/
Cheerleading			/	/
Chess	158	11	/	/
Cross Country			/	/
Cycling	190	92	/	/
Dance Sport			/	/
Equestrian			/	/
E-sports	17	1	/	/
Fencing	55	20	/	/
Field Hockey			/	/
Floorball			/	/
Football 7-a-side	x		/	/
Football 11-a-side	68	57	17	14
Futsal			11	0
Golf			/	/
Gymnastics - Aesthetic			/	/
Gymnastics - Artistic	76	193	/	/
Gymnastics - Rhythmic			/	/
Handball	64	71	10	0
Ice Hockey			/	/
Judo			6	6
Karate			0	0

	Nat	ional	Eur	opean
	Male	Female	Male	Female
Kickboxing			0	0
Marathon			/	/
Muay Thai			/	/
Orienteering	7	5	1	1
Padel	69	11	/	/
Powerlifting	156	76	/	/
Rowing	174	240	27	23
Rugby 7's			0	0
Sailing	81	55	/	/
Shooting Sports			/	/
Ski Jumping			/	/
Ski Orienteering			/	/
Skiing - Alpine	9	1	0	0
Skiing - Cross Country			/	/
Skiing - Freestyle			/	/
Snowboarding			0	0
Snow Volleyball			0	0
Sport Climbing	206	163	/	/
Squash	17	11	/	/
Swimming			/	/
Table Tennis	12	2	0	0
Taekwondo			0	0
Tennis	280	229	0	0
Teqball		1	/	/
Triathlon Ultimate Frisbee		V	/	/
Volleyball	144	159	0	0
Water Polo	68	32	13	0
Weightlifting			/	/
Wrestling			/	/
Others:				
Beach Tennis	56	52	/	/
Glinding Relay Race	9 128	0 72	/	/
Poledancing	2	29	/	/
Survival Run	35	15	/	/
Speed Skating	131	76	/	/
Wakeboarding	10	6	/	/



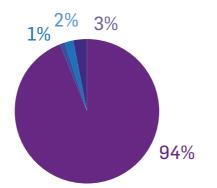
in the country

# 32,03% 131 public and 278 private universities 67,97% 512045 male and 711584 female 41,85% 58,15% students enrolled in higher education 15000 12000 9000 6000 3000 0 2020 2021 2022 2019 2018

Male and female students participating in sports activities in higher education at national, interregional and regional level

10 men and 3 women as directors of academic sport services/University sport facilities in the country

National university sport body funding: State funding: 94% Own funding: 1% EU funding: 2% Donations and sponsorships: 3% Other: 0%



	Nat	tional	European	
	Male	Female	Male	Female
3x3 Basketball	199	146	4	4
Archery			/	/
Athletics	636	582	/	/
Badminton	186	174	2	2
Baseball			/	/
Basketball	567	394	0	0
Beach Football			/	/
Beach Handball			9	0
Beach Volleyball	200	210	4	4
Biathlon			/	/
Boxing			/	/
Bridge	133	54	/	/
Canoe Sports			/	/
Cheerleading			/	/
Chess	289	104	/	/
Cross Country	340	296	/	/
Cycling	39	7	/	/
Dance Sport			/	/
Equestrian	10	133	/	/
E-sports			/	/
Fencing	68	70	/	/
Field Hockey			/	/
Floorball	232	129	/	/
Football 7-a-side	0	391	/	/
Football 11-a-side	867	0	20	0
Futsal	789	460	13	0
Golf			/	/
Gymnastics - Aesthetic			/	/
Gymnastics - Artistic			/	/
Gymnastics - Rhythmic			/	/
Handball	487	391	0	0
Ice Hockey			/	/
Judo	192	91	8	7
Karate	66	59	0	2

	Nat	ional	Eur	opean
	Male	Female	Male	Female
Kickboxing	21	6	10	4
Marathon			/	/
Muay Thai			/	/
Orienteering	5	4	4	4
Padel			/	/
Powerlifting	383	162	/	/
Rowing	149	124	41	34
Rugby 7's	60	30	10	10
Sailing	185	108	/	/
Shooting Sports			/	/
Ski Jumping			/	/
Ski Orienteering			/	/
Skiing - Alpine	215	160	11	6
Skiing - Cross Country			/	/
Skiing - Freestyle			/	/
Snowboarding	135	131	6	5
Snow Volleyball			0	0
Sport Climbing	205	134	/	/
Squash			/	/
Swimming	512	461	/	/
Table Tennis	201	166	8	6
Taekwondo			0	0
Tennis	179	112	4	2
Teqball			/	/
Triathlon	22	9	/	/
Ultimate Frisbee			/	/
Volleyball	768	791	0	0
Water Polo			0	0
Weightlifting	33	35	/	/
Wrestling			/	/
Other:				
Aerobics	11	118	/	/
Indoor Rowing	343	259	/	/
MTB Cycling	136	52	/	/



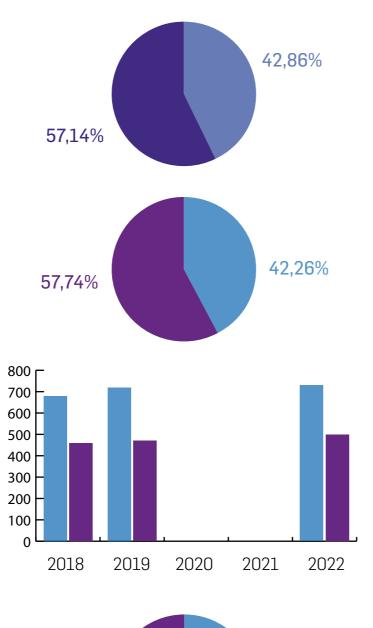
3 public and 4 private universities in the country

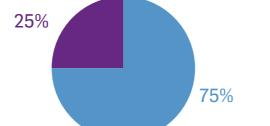
33799 male and 46188 female students enrolled in higher education

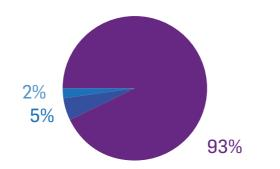
Male and female students participating in sports activities in higher education at national, interregional and regional level

3 men and 1 women as directors of academic sport services/University sport facilities in the country

National university sport body funding: State funding: 93% Own funding: 5% EU funding: 2% Donations and sponsorships: 0% Other: 0%







	Nat	tional	European	
	Male	Female	Male	Female
3x3 Basketball	40	0	8	0
Archery			/	/
Athletics			/	/
Badminton	20	20	0	0
Baseball			/	/
Basketball	40	0	0	0
Beach Football			/	/
Beach Handball			0	0
Beach Volleyball	16	16	0	0
Biathlon			/	/
Boxing			/	/
Bridge			/	/
Canoe Sports			/	/
Cheerleading			/	/
Chess			/	/
Cross Country			/	/
Cycling			/	/
Dance Sport			/	/
Equestrian			/	/
E-sports			/	/
Fencing			/	/
Field Hockey			/	/
Floorball			/	/
Football 7-a-side			/	/
Football 11-a-side			0	0
Futsal	40	0	0	0
Golf			/	/
Gymnastics - Aesthetic			/	/
Gymnastics - Artistic			/	/
Gymnastics - Rhythmic			/	/
Handball			0	0
Ice Hockey			/	/
Judo			0	0
Karate			1	1

	National		Eur	opean
	Male	Female	Male	Female
Kickboxing			0	0
Marathon			/	/
Muay Thai			/	/
Orienteering	30	10	0	0
Padel			/	/
Powerlifting			/	/
Rowing			0	0
Rugby 7's			0	0
Sailing			/	/
Shooting Sports	20	15	/	/
Ski Jumping			/	/
Ski Orienteering			/	/
Skiing - Alpine			1	3
Skiing - Cross Country			/	/
Skiing - Freestyle			/	/
Snowboarding			0	0
Snow Volleyball			0	0
Sport Climbing			/	/
Squash			/	/
Swimming	50	30	/	/
Table Tennis	16	16	3	3
Taekwondo			0	0
Tennis	16	8	0	0
Teqball			/	/
Triathlon			/	/
Ultimate Frisbee			/	/
Volleyball	40	40	0	0
Water Polo			0	0
Weightlifting			/	/
Wrestling			/	/
Other:				
Wakeboarding	10	5	/	/



# UKRAINE

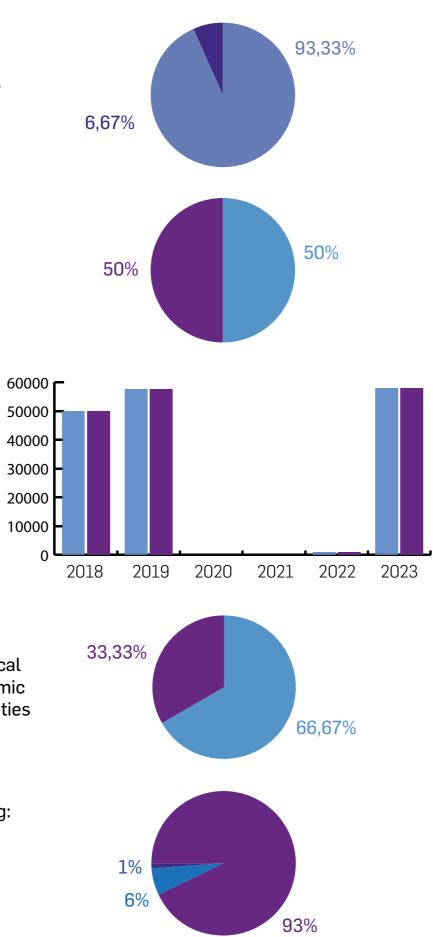
280 public and 20 private universities in the country

750000 male and 750000 female students enrolled in higher education

Male and female students participating in sports activities in higher education at national, interregional and regional level

2000 men and 1000 women as physical education teachers/coachesat academic sport services / University sport facilities

National university sport body funding: State funding: 93% Own funding: 6% EU funding: 1% Donations and sponsorships: 0% Other: 0%



	National		European	
	Male	Female	Male	Female
3x3 Basketball	201	201	4	4
Archery	81	81	/	/
Athletics	1208	1208	/	/
Badminton	121	121	5	6
Baseball			/	/
Basketball	1000	610	0	0
Beach Football	500	305	/	/
Beach Handball	201	201	10	0
Beach Volleyball	161	161	2	2
Biathlon	81	81	/	/
Boxing	600	205	/	/
Bridge			/	/
Canoe Sports			/	/
Cheerleading			/	/
Chess	121	121	/	/
Cross Country	81	81	/	/
Cycling			/	/
Dance Sport			/	/
Equestrian			/	/
E-sports	2000	416	/	/
Fencing	121	121	/	/
Field Hockey			/	/
Floorball			/	/
Football 7-a-side			/	/
Football 11-a-side	1800	600	20	14
Futsal	1000	600	14	13
Golf			/	/
Gymnastics - Aesthetic			/	/
Gymnastics - Artistic	0	242	/	/
Gymnastics - Rhythmic	242	242	/	/
Handball	200	200	0	0
Ice Hockey	403	0	/	/
Judo	500	303	8	4
Karate	800	408	26	15

	National		European	
	Male	Female	Male	Female
Kickboxing	2000	415	11	0
Marathon	200	200	/	/
Muay Thai	600	203	/	/
Orienteering	201	201	1	1
Padel			/	/
Powerlifting	180	80	/	/
Rowing	120	80	0	0
Rugby 7's	201	201	0	0
Sailing			/	/
Shooting Sports	81	81	/	/
Ski Jumping			/	/
Ski Orienteering	80	80	/	/
Skiing - Alpine	80	80	0	0
Skiing - Cross Country	121	121	/	/
Skiing - Freestyle	80	40	/	/
Snowboarding	80	40	0	0
Snow Volleyball			0	0
Sport Climbing	100	80	/	/
Squash			/	/
Swimming	800	800	/	/
Table Tennis	80	80	0	0
Taekwondo	800	600	5	5
Tennis	150	150	0	0
Teqball			/	/
Triathlon	100	40	/	/
Ultimate Frisbee			/	/
Volleyball	800	800	0	0
Water Polo	201	0	0	0
Weightlifting	320	818	/	/
Wrestling	1800	400	/	/
Other:	20000	27500	,	/
Sport-Mass Event	28000	27500	/	/
Regional Selections	22000	25000	/	/



Co-Funded by the European Union. Views and opinions expressed are however those of the author(s) only and do not necessarily reflect those of the European Union or the European Education and Culture Executive Agency (EACEA). Neither the European Union nor EACEA can be held responsible for them.

